

**Hydraulic Gate Closers & Hinges** 



SureClose® Gate Hinges and Closers are designed to replace conventional commercial gate hinges and closers through its unique design that hides the closer hydraulics inside the fence post.

Precision engineered and superbly finished. There is no compromise of quality with SureClose.

Self-Closing models: SureClose 57 SureClose 108

Non-Self-Closing model: SureClose SM

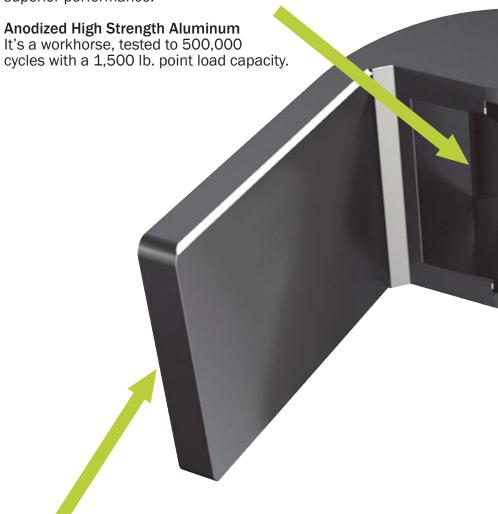






# SureClose® is a hinge & closer, in one small, powerful package!

Dual Bearing Glide System™: Two thrust bearings for consistently superior performance.

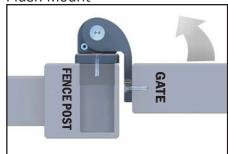


### **Mounting Brackets:**

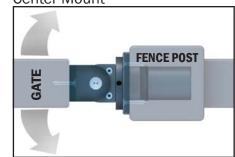
A variety of gate brackets allow for virtually any square-post application:

- Steel or Aluminum
- · Fastened or Welded
- Flush Mount or Center Mount

### Flush Mount

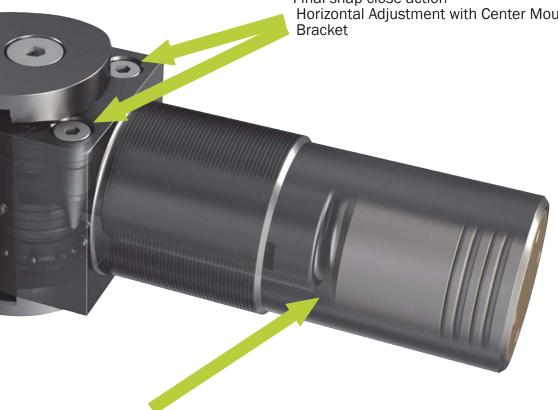


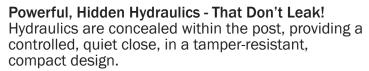
#### Center Mount



### Multiple adjustment options: Self-Closing Speed and Force

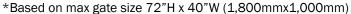
 Final snap-close action Horizontal Adjustment with Center Mount





- Maintenance Free
- Flush Mount & Center Mount options
- Visibly Small Footprint
- Multiple Adjustment Options
- Prevents Gate Slam Noise & Gate Damage
- Self-Closes Gates up to 260 lbs.
- Non self-closing models available High Corrosion Resistance -50 Micron Anodizing (Aluminum Components)

Hinge Combinations	Self-Closing Gate Weight Max*	Point Load Capacity
57 + SM	90 lbs (40 kgs)	1,500 lbs (680 kgs)
57 + 57	180 lbs (80 kgs)	1,500 lbs (680 kgs)
108 + SM	180 lbs (80 kgs)	1,500 lbs (680 kgs)
108 + 108	260 lbs (120 kgs)	1,500 lbs (680 kgs)
SM + SM	-	1,500 lbs (680 kgs)











### **SureClose for Aluminum Gates (Screw-on)**

### **Center Mount**



Item#: 75001113 NON-SELF-CLOSING



57 S Item#: 75057113 SELF-CLOSING FROM 85° • Holds gate open at 90 °

Item#: 75057123 SELF-CLOSING FROM 90°



Item#: 75108113 SELF-CLOSING FROM 85

• Holds gate open at 90 degrees With Final Snap Action

108 SF S Item#: 75108123 SELF-CLOSING FROM 90° • With Final Snap Action

SURE**Close®** 

Item#*	Туре	Description	Self- Closing	Max Gate Swing	Final Snap Action	Pool/ Child Safety**	Horiz Adjust.	Hinge Gap	Fence Post Size Min.	Mount Type	Weight (lbs/kg)
75001113	SM S	Heavy-Duty Hinge	-	90°	-	-	Yes	2 ½-3" (64-76mm)	2 ½" (64mm)	Center	1.08/0.50
75057113	57 S	Heavy-Duty Hydraulic Closer & Hinge	Yes	90°	-	-	Yes	2 ½-3" (64-76mm)	2 ½" (64mm)	Center	1.30/0.59
75057123	57SF S	Heavy-Duty Hydraulic Closer & Hinge	Yes	90°	-	Yes	Yes	2 ½-3" (64-76mm)	2 ½" (64mm)	Center	1.30/0.59
75108113	108 S	Heavy-Duty Hydraulic Closer & Hinge w/ Final Snap Action	Yes	90°	Yes	-	Yes	2 ½-3" (64-76mm)	3" (76mm)	Center	1.80/0.82
75108123	108SF S	Heavy-Duty Hydraulic Closer & Hinge w/ Final Snap Action	Yes	90°	Yes	Yes	Yes	2 ½-3" (64-76mm)	3" (76mm)	Center	1.80/0.82

\*Gate mounting brackets included with hinge. Post mounting brackets sold separately. Fasteners not included.

\*\*Use only SF type closers on pool/safety gates.

### Flush Mount



SM AT90 S Item#: 75001213 NON-SELF-CLOSING



57 AT90 S Item#: 75057213 SELF-CLOSING FROM 85°

Holds gate open at 90 °

57SF AT90 S Item#: 75057223 SELF-CLOSING FROM 90°



108 AT90 S Item#: 75108213 SELF-CLOSING FROM 85°

 Holds gate open at 90° With Final Snap Action

108SF AT90 S Item#: 75108223 SELF-CLOSING FROM 90° • With Final Snap Action

Item#*	Туре	Description	Self- Closing	Max Gate Swing	Final Snap Action	Pool/ Child Safety**	Horiz Adjust.	Hinge Gap	Fence Post Size Min.	Mount Type	Weight (lbs/kg)
75001213	SM AT90 S	Heavy-Duty Hinge	-	180°	-	-	-	½" (13mm)	2" (50mm)	Flush	1.17/0.53
75057213	57 AT90 S	Heavy-Duty Hydraulic Closer & Hinge	Yes	180°	-	-	-	½" (13mm)	2" (50mm)	Flush	1.38/0.63
75057223	57SF AT90S	Heavy-Duty Hydraulic Closer & Hinge	Yes	90°	-	Yes	-	½" (13mm)	2" (50mm)	Flush	1.38/0.63
75108213	108 AT90 S	Heavy-Duty Hydraulic Closer & Hinge w/ Final Snap Action	Yes	180°	Yes	-	-	½" (13mm)	3" (76mm)	Flush	1.90/0.86
75108223	108SF AT90 S	Heavy-Duty Hydraulic Closer & Hinge w/ Final Snap Action	Yes	90°	Yes	Yes	-	½" (13mm)	3" (76mm)	Flush	1.90/0.86

\*Gate mounting brackets included with hinge. Post mounting brackets sold separately. Fasteners not included. \*\*Use only SF type closers on pool/safety gates.

# Post Mounting Brackets Aluminum Screw-On Options (Sold Separately)



Item#: 7511 Center Mount



Item#: 7512 Center Mount



Item#: 7513 Center Mount



Item#: 7514 Center Mount



Flush Mount

Item#	Туре	Description	Max Gate Swing	Horiz. Adjust	Hinge Gap	Fence Post Size Min.	Mount Type	Weight (lbs/kg)
7511	6026-01	Aluminum	90°	Yes	2 ½-3" (64-76mm)	2 ½" (64mm)	Center	0.56/0.25
7512	6026-02	Aluminum	90°	Yes	2 ½-3" (64-76mm)	2 ½" (64mm)	Center	0.49/0.22
7513	6026-03	Aluminum	90°	Yes	2 ½-3" (64-76mm)	4" (102mm)	Center	0.64/0.29
7514	6026-04	Aluminum with Side Fixing Clamp	90°	-	2 ½ (64mm)	2 ½" (64mm)	Center	0.52/0.24
7515	6026-05	Aluminum	180°	-	½" (13mm)	2" (50mm)	Flush	0.35/0.16

### **SureClose for Steel Gates (Weld-on)**

### **Center Mount**



Item#: 750001114 NON SELF-CLOSING



57 W Item#: 75057114 SELF-CLOSING FROM 85° • Holds gate open at 90°

57SF W Item#: 75057124 SELF-CLOSING FROM 90°



108 W Item#: 75108114 SELF-CLOSING FROM 85°

Holds gate open at 90°
With Final Snap Action

108SF W

Item#: 75108124 SELF-CLOSING FROM 90° • With Final Snap Action

SURE**Close®** 

Туре	Description	Self- Closing	Max Gate Swing	Final Snap Action	Pool/ Child Safety**	Horiz Adjust.	Hinge Gap	Fence Post Size Min.	Mount Type	Weight (lbs/kg)
SM W	Heavy-Duty Hinge	-	90°	-	-	Yes	2 ½-3" (64-76mm)	2 ½" (64mm)	Center	1.41/0.64
57 W	Heavy-Duty Hydraulic Closer & Hinge	Yes	90°	-	-	Yes	2 ½-3" (64-76mm)	2 ½" (64mm)	Center	1.63/0.74
57SF W	Heavy-Duty Hydraulic Closer & Hinge	Yes	90°	-	Yes	Yes	2 ½-3" (64-76mm)	2 ½" (64mm)	Center	1.63/0.74
108 W	Heavy-Duty Hydraulic Closer & Hinge w/ Final Snap Action	Yes	90°	Yes	-	Yes	2 ½-3" (64-76mm)	3" (76mm)	Center	2.14/0.97
108SF W	Heavy-Duty Hydraulic Closer & Hinge w/ Final Snap Action	Yes	90°	Yes	Yes	Yes	2 ½-3" (64-76mm)	3" (76mm)	Center	2.14/0.97
	SM W 57 W 57SF W 108 W	SM W Heavy-Duty Hinge  57 W Heavy-Duty Hydraulic Closer & Hinge  57SF W Heavy-Duty Hydraulic Closer & Hinge  108 W Heavy-Duty Hydraulic Closer & Hinge w/ Final Snap Action  108SF W Heavy-Duty Hydraulic Closer & Hinge	Type Description Closing  SM W Heavy-Duty Hinge -  57 W Heavy-Duty Hydraulic Closer & Hinge Yes  57SF W Heavy-Duty Hydraulic Closer & Hinge Yes  108 W Heavy-Duty Hydraulic Closer & Hinge Yes  Heavy-Duty Hydraulic Closer & Hinge Yes  Heavy-Duty Hydraulic Closer & Hinge Yes	Type Description Self-Closing Swing  SM W Heavy-Duty Hinge - 90°  57 W Heavy-Duty Hydraulic Closer & Hinge Yes 90°  57SF W Heavy-Duty Hydraulic Closer & Hinge Yes 90°  108 W Heavy-Duty Hydraulic Closer & Hinge Yes 90°  108SF W Heavy-Duty Hydraulic Closer & Hinge Yes 90°	Type Description Self-Closing Sate Swing Action  SM W Heavy-Duty Hinge - 90° -  57 W Heavy-Duty Hydraulic Closer & Hinge Yes 90° -  57SF W Heavy-Duty Hydraulic Closer & Hinge Yes 90° -  108 W Heavy-Duty Hydraulic Closer & Hinge Yes 90° Yes  Heavy-Duty Hydraulic Closer & Hinge Yes 90° Yes  Heavy-Duty Hydraulic Closer & Hinge Yes 90° Yes	Type Description Self-Closing Sate Swing Action Safety**  SM W Heavy-Duty Hinge - 90°  57 W Heavy-Duty Hydraulic Closer & Hinge Yes 90° - Yes  108 W Heavy-Duty Hydraulic Closer & Hinge Yes 90° Yes - 108 W Heavy-Duty Hydraulic Closer & Hinge Yes 90° Yes - 108 W Heavy-Duty Hydraulic Closer & Hinge Yes 90° Yes - 108 W Heavy-Duty Hydraulic Closer & Hinge Yes 90° Yes - 108 W Heavy-Duty Hydraulic Closer & Hinge Yes 90° Yes Yes Yes	Type Description Self-Closing Gate Snap Action Safety** Adjust.  SM W Heavy-Duty Hinge - 90° - Yes  57 W Heavy-Duty Hydraulic Closer & Hinge Yes 90° - Yes Yes  57SF W Heavy-Duty Hydraulic Closer & Hinge Yes 90° - Yes Yes  108 W Heavy-Duty Hydraulic Closer & Hinge Yes 90° Yes - Yes	Type Description Self-Closing Sate Snap Action Safety** Adjust. Hinge Gap  SM W Heavy-Duty Hinge - 90° - 70° - 70° - 70° (64-76mm)  57 W Heavy-Duty Hydraulic Closer & Hinge Yes 90° - 70° - 70° (64-76mm)  57SF W Heavy-Duty Hydraulic Closer & Hinge Yes 90° - 70° - 70° (64-76mm)  108 W Heavy-Duty Hydraulic Closer & Hinge Yes 90° - 70° Yes 70° (64-76mm)  108 W Heavy-Duty Hydraulic Closer & Hinge Wyes 90° Yes 70° Yes 70° (64-76mm)	Type         Description         Self-Closing Swing         Gate Swing Action         Child Safety**         Horiz Adjust.         Hinge Gap         Fence Post Size Min.           SM W         Heavy-Duty Hinge         -         90°         -         -         Yes         2½-3" (64-76mm)         2½" (64mm)           57 W         Heavy-Duty Hydraulic Closer & Hinge         Yes         90°         -         -         Yes         2½-3" (64-76mm)         2½" (64mm)           57SF W         Heavy-Duty Hydraulic Closer & Hinge         Yes         90°         -         Yes         Yes         2½-3" (64-76mm)         2½-2" (64-76mm)           108 W         Heavy-Duty Hydraulic Closer & Hinge W/ Final Snap Action         Yes         90°         Yes         Yes         Yes         2½-2" (64-76mm)         3" (76mm)           108 FW         Heavy-Duty Hydraulic Closer & Hinge         Yes         90°         Yes         Yes         Yes         2½-2"         3"	Type Description Self-Closing Swing Action Safety** Horiz Safety** Hinge Gap Size Min. Mount Type  SM W Heavy-Duty Hinge - 90° - 70 Yes 2 \(\frac{1}{2}\cdot 2.3\)" (64-76mm) \(\frac{2}{1}\cdot 2.3\)" (64-76mm)

\*Gate mounting brackets included with hinge. Post mounting brackets sold separately. Fasteners not included.

### \*\*Use only SF type closers on pool/safety gates.

### **Flush Mount**



SM AT90 W Item#: 75001214 NON-SELF-CLOSING

**57 AT90 W** Item#: 75057214 SELF-CLOSING FROM 85°

• Holds gate open at 90 °



57SF AT90 W Item#: 75057224 SELF-CLOSING FROM 90°



**108 AT90 W**Item#: 75108214
SELF-CLOSING FROM 85°

Holds gate open at 90°
 With Final Snap Action

**108SF AT90 W** Item#: 75108224 SELF-CLOSING FROM 90°

With Final Snap Action

Item#*	Туре	Description	Self- Closing	Max Gate Swing	Final Snap Action	Pool/ Child Safety**	Horiz Adjust.	Hinge Gap	Fence Post Size Min.	Mount Type	Weight (lbs/kg)
75001214	SM AT90 W	Heavy-Duty Hinge	-	180°	-	-	-	½" (13mm)	2" (50mm)	Flush	1.86/0.84
75057214	57 AT90 W	Heavy-Duty Hydraulic Closer & Hinge	Yes	180°	-	-	-	½" (13mm)	2" (50mm)	Flush	2.09/0.95
75057224	57SF AT90W	Heavy-Duty Hydraulic Closer & Hinge	Yes	90°	-	Yes	-	½" (13mm)	2" (50mm)	Flush	2.09/0.95
75108214	108 AT90 W	Heavy-Duty Hydraulic Closer & Hinge w/ Final Snap Action	Yes	180°	Yes	-	-	½" (13mm)	3" (76mm)	Flush	2.60/1.18
75108224	108SF AT90 W	Heavy-Duty Hydraulic Closer & Hinge w/ Final Snap Action	Yes	90°	Yes	Yes	-	½" (13mm)	3" (76mm)	Flush	2.60/1.18

\*Gate mounting brackets included with hinge. Post mounting brackets sold separately. Fasteners not included.
\*\*Use only SF type closers on pool/safety gates.

\_ . \_ \_ . \_ \_ .

# Post Mounting Brackets Steel Weld-on Options (Sold Separately)



Item#: 7525 Flush Mount



Item#: 7526 Center Mount

Pool and child safety gate models (SF type) can be identified by the fifth dimple on the end cap.

DO NOT use any non-SF models (4-dimples only) on gates where human safety is critical.



Item#	Туре	Description	Max Gate Swing	Horiz. Adjust	Hinge Gap	Fence Post Size Min.	Mount Type	Weight (lbs/kg)
7525	0510-04	Steel	180°	-	½" (13mm)	2 ½" (64mm)	Flush	0.35/0.16
7526	0510-05	Steel	90°	-	2 ½-3" (64-76mm)	2 ½" (64mm)	Center	1.08/0.49

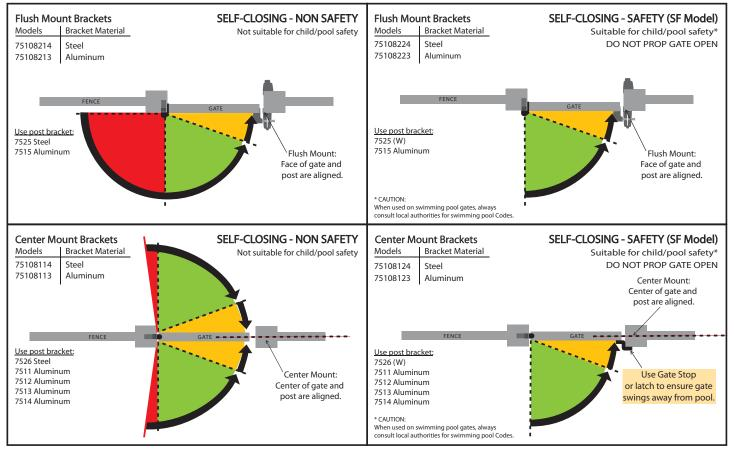
## **GATE FUNCTION**

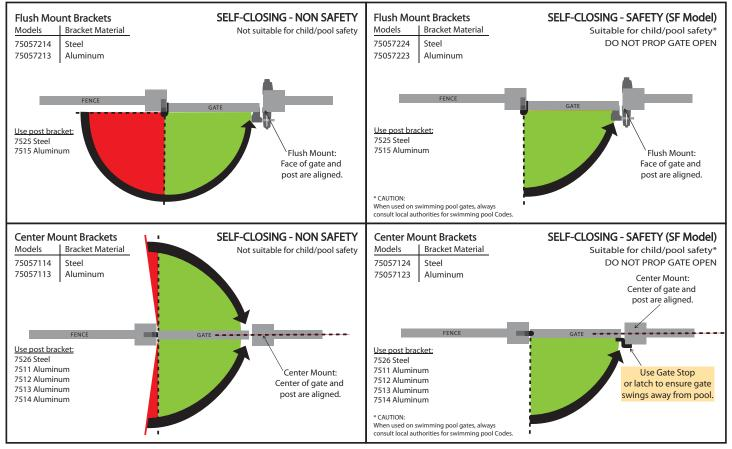




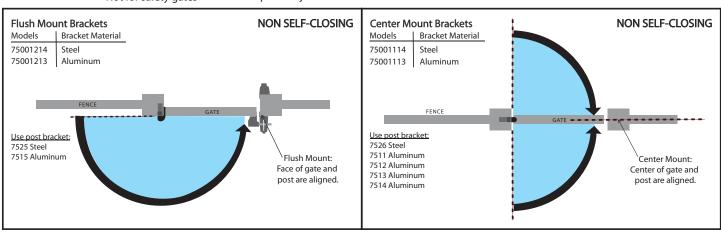


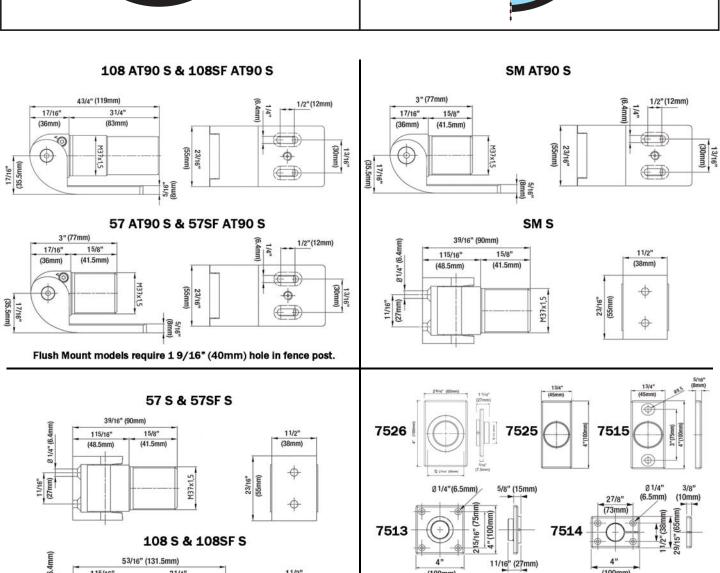
Free-Swinging

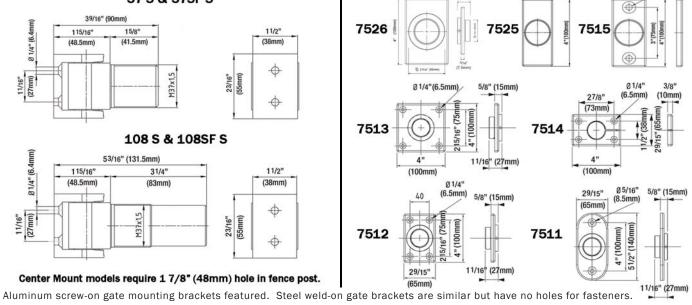




#### **GATE FUNCTION** Final Snap Action Hold-open Self-close Free-Swinging Speed Adjustable For Electric/Coded Locks Not for safety gates **NON SELF-CLOSING** Center Mount Brackets Bracket Material Bracket Material Models









Please visit our website for a complete product overview, including video animations, installation instructions, CAD & Spec.

www.ddtechglobal.com/sureclose



Scan code with smart phone to learn more about this product. (Download free QR Code reader at your App Store)



North & South America: D&D Technologies 7731 Woodwind Drive, Huntington Beach, CA 92647 Tel: (800) 716-0888 or (714) 677-1300 Fax: (800) 464-6400. E-mail: info@ddtechusa.com Available from: